# Sing of Song of People




Eveybody seems to be in such a hurry these days! I wonder why?

> Sing a song of people Walking fast or slow; People in the city, Up and down they go.

People on the side walk, People on the bus; People passing, passing, In back and front of us.

People on the subway Underneath the ground; People riding taxis Round and round and round.

People with their hats on, Going in the doors; People with umbrellas When it rains and pours.



People in tall buildings And in stores below; Riding elevators Up and down they go.


People walking singly, People in a crowd; People saying nothing, People talking loud.

People laughing, smiling, Grumpy people too; People who just hurry And never look at you!

Sing a song of people Who like to come and go; Sing of city people You see but never know!

LOIS LBNSKI

145





<sup>\*</sup>Read and listen to these two poems with your partner and find out what are the things that the village child and the city child like.

# The Village Child

My home is a house Near a wood I'd live in a street If I could! I do wish someone Lived near. There's no one to play with At all. The trees are so high And so tall: And I should be lonely For hours, Were it not for the birds And the flowers.

## The City Child

I live in a city In a street: It is crowded with traffic And feet: There are buses and motors And trams. I wish there were meadows And lambs. The houses all wait In a row There is smoke everywhere That I go. I don't like the noises I hear I wish there were woods Very near.



The people who live in cities often wish they could live in quiet towns. Do you like the place you live in?

Tell your partner two things you like and don't like about the place you live in.





1. Did you observe that in the poem, the last words in every second and fourth line rhyme with each other?

Can you write a four line poem?

- Find out how many people are there in our country.
  Do we have enough land for all people on this earth?
  Is there enough food and water for all people?
- 3. Find out the following from ten families living in your neighbourhood.

Count the number of F1* F2 F3 F4 F5 F6 F7 F8 F9 F10 Total
children below 5 years of age
children from 5-14 years
grown up children from 15-20
elders from 21-50 years
old people who are above 50 years
total number of people in the family

\*F = Family

- (i) How many members are educated in each family?
- (ii) From amongst the ten families, how many are educated?

Now talk to your partner and then write a report about your neighbourhood.





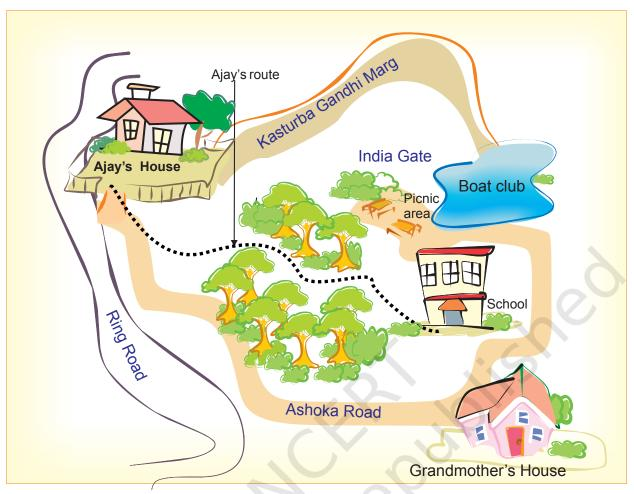
- 1. Interview your teacher and get her responses for the following questions.
  - (i) Why did you become a teacher?
  - (ii) How do you come to school everyday?
  - (iii) Do you have any pets?
  - (iv) What kinds of books do you like to read?
  - (v) What are your hobbies?
- 2. Now write a paragraph about your teacher with the information you have gathered.

My Teacher

My teacher says she became a teacher because







Use the above map to answer the questions.

- 1. What does the dotted line on the map show?
- 2. What road would Ajay take to get to the boat club?
- 3. What building is next to the picnic area?
- 4. What road passes by Ajay's house?
- 5. What other way could Ajay use to get from his house to his grandmother's house?

Now write :

Use verbs like: go, turn, cross

Use prepositions like: across, between, in front of, beside, near, behind and write how you get home from school.



Do you like to float paper boats? Listen to the poem given below.

## Day by Day I Float My Paper Boats

Day by day I float my paper boats one by one down the running stream. In big black letters I write my name on them and the name of the village where I live. I hope that someone in some strange land will find them and know who I am. I load my little boats with shiuli flowers from our garden. And hope that these blooms of the dawn will be carried safely to land in the night.

RABINDRANATH TAGORE

- (i) Discuss with your partner how you would send a similar message to someone.
- (ii) Also find out how people sent messages in olden days and how they send them nowadays.



Reprint 2024-25



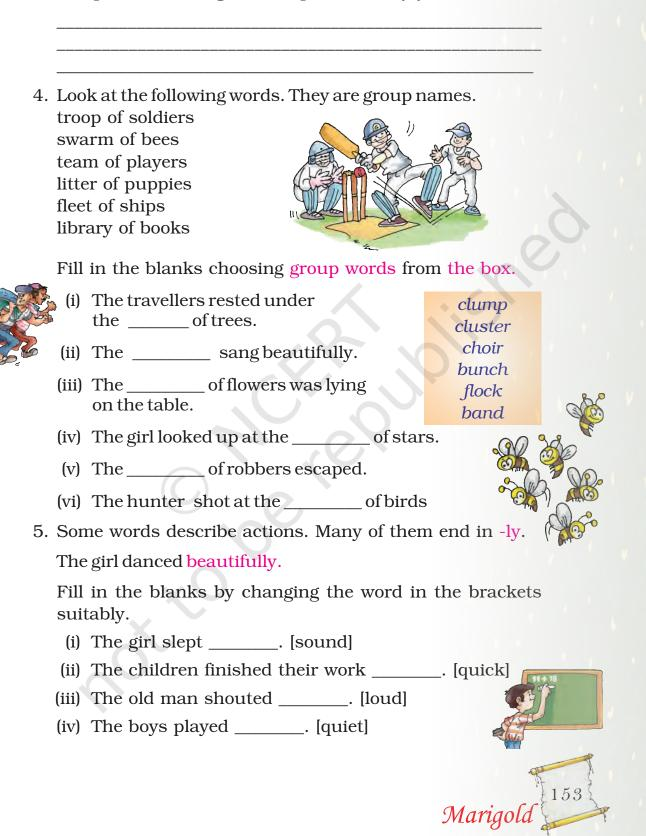
1. See the picture Travel Time below. Answer the questions that follow.



- (i) Where did you go for an excursion/holiday?
- (ii) With whom did you go?
- iii) What did you take with you?
- (iv) What was the first thing you saw when you reached your destination?
- (v) What did you like best about the place?
- (vi) How long did you stay there?
- (vii) What did you miss about home?
- 2. Make sentences using any two new words which you have learnt in the lesson.
  - (i) (ii)

152 Marigold

3. Which do you think would be more fun — travelling by aeroplane or sailing on a ship? Write why you think so.



- (v) Do your work \_\_\_\_\_. [neat]
- (vi) I can do the sum \_\_\_\_\_. [easy]

Fun Time

- Which country would you like to visit when you grow up? Make a project by drawing or pasting.
  - (i) a map of that country, its national flag
  - (ii) stamps of the country, its currency
  - (iii) some famous monuments or landmarks
- Do you know that there are seven wonders in the world? Can you tell the name of the one which is in India? Find out and write the names of all the seven wonders and the countries they are located in.

## Wonders of the world

## Countries

- (i) The Taj Mahal
- (ii) The Great Wall of China(iii)
- (iv) \_\_\_\_\_
- (v)
- (vi)

(vii)



# Fun with Sounds

When an e is added to some words, the words change along with their sounds and meanings.

cap	mat	pin	not	
cape	mate	pine	note	
kit	sit	fin	hat	and Contraction
kite	site	fine	hate	
cut	bit	quit	din	
cute	bite	quite	dine	

# A Little Bit of Nonsense

There was an old Man with a beard Who said, "It is just as I feared! Two Owls and a Hen, Four Larks and a Wren, Have all built their nests in my beard!



## **Teacher's Page**

## \_ UNIT 9

**Poem:** Sing a Song of People

#### **THEMES**

Travel Regard for others Adventure Imagination Familiarity with reading maps

### **READING TIME**

The children could be asked to read books based on travel in India and abroad. They can be encouraged to read stories like *Treasure Island*, *Sinbad the Sailor* and share interesting facts about them in class.

#### **CONVERSATION TIME**

Why do people travel — to see a new place, for business etc. — the teacher should conduct a brainstorming session of ideas.

The teacher could discuss the various means of transport, both ancient and modern, and how travel is getting more and more luxurious nowadays.

What are the important things to keep in mind while travelling, what are the risks and hazards involved, how to read maps, signs, landmarks etc., are some of the topics that should be discussed.

### WRITING TIME

Students could frame some questions of their own to interview the teacher by using the given questions as a guideline.

The paragraph on the children's favourite means of transport could also include their personal experience of travelling by it.

### **PROJECT WORK**

The children could find out in detail about any one of the Seven Wonders of the World. The picture and the related paragraph could be displayed in the class.



